2008 National City/KHSAA Boys' Sweet 16 - Game Box Score Lexington Catholic Knights vs. Holmes Bulldogs

Date: 03/22/2008 Time: 10:00 am Site: Rupp Arena-Lexington, KY Attendance: N

##

Officials

					Visito	rs: Holmes	Bulldog	S						
Name	P	FG	3 Pt	FT	PTS	ORB	DRB	TR	PF	AST	TO	BS	ST	MIN
Todd Humphrey		0/0	0/0	0/0	0	0	0	0	1	0	0	0	0	3:34
* Braeon Avery		1/5	1/3	6/6	9	0	0	0	3	1	3	0	2	25:59
Tony Hall		0/0	0/0	0/0	0	0	0	0	0	0	0	0	0	DNP
Jamel Riley		0/0	0/0	0/0	0	O	1	1	0	1	3	0	1	5:11
Willie Slusher		0/0	0/0	0/0	0	O	0	0	0	O	0	0	0	DNP
* Jeremiah Johns	son	2/5	1/1	1/2	6	2	2	4	1	0	4	0	1	15:13
Elijah Pittman		5/7	2/2	3/6	15	2	3	5	3	1	2	0	2	22:09
* Arrez Henderso	on	3/7	0/1	4/11	10	2	9	11	0	1	2	0	1	32:00
Dominique Johns	son	0/0	0/0	0/0	0	O	0	0	0	O	0	0	0	DNP
Josh Nelson		0/1	0/0	0/0	0	1	0	1	4	O	1	0	0	11:03
* Ricardo Johnso	on	1/5	0/1	8/10	10	0	5	5	2	2	5	1	O	27:23
* Terrence Clark		3/3	0/0	1/3	7	0	4	4	1	O	2	0	1	17:15
Tracy Pope		0/0	0/0	0/0	0	0	0	0	0	O	0	0	0	DNP
James Rice		0/0	0/0	0/0	0	0	0	0	0	0	0	0	0	DNP
Jaydale Herndon		0/0	0/0	0/0	0	0	0	0	0	0	0	0	0	0:13
Team						1	1	2						
Totals		15/33	4/8	23/38	3 57	8	25	33	15	6	22	1	8	160
,	Total FG	1st H	alf	8/17	47.1%	2nd Half	7/10	5 4	43.8%	Game	15/33	45.5%		
	3 PT FG	1st H		2/4	50.0%	2nd Half	2/4		50.0%	Game	4/8	50.0%		
j	Free Throws	1st H	alf	7/12	58.3%	2nd Half	16/2		61.5%	Game	23/38	60.5%		
					Home: Lex	rington Co	thalia Wr	sialsta						
Name	P	FG	3 Pt	FT	PTS	ORB	DRB	ngnus TR	PF	AST	то	BS	ST	MIN
John Tribble	1	1/2	0/0	0/0	2	0	1	1	5	1	2	0	1	20:59
Will Hicks		0/0	0/0	0/0	0	0	0	0	2	0	0	0	0	1:43
Zack Peffer		0/0	0/0	0/0	0	0	0	0	0	0	0	0	1	3:16
* Vee Sanford		3/10	0/0	2/2	8	0	1	1	0	1	2	0	2	29:10
Taylor Martin		0/0	0/2	0/0	0	0	0	0	0	0	0	0	0	DNP
* Taylor Stewart		7/16	0/0	2/7	16	5	6	11	4	1	4	2	1	26:04
* Jordan Smart		3/6	2/3	0/0	8	0	0	0	3	0	2	0	1	25:40
Tyler Corvin		3/5	0/0	0/0	6	1	0	1	5	0	0	0	1	13:45
* Taylor Botkin		3/4	0/0	2/3	8	0	1	1	3	1	3	1	1	21:45
Jamie Mason		0/1	0/0	0/0	0	0	1	1	0	0	0	0	0	0:13
Skyler Shasky		0/0	0/0	0/0	0	0	0	0	0	0	0	0	0	0:13
Tanner Peurach		0/0	0/0	0/0	0	0	0	0	0	0	0	0	0	DNP
* Nathan Novose	1	1/8	0/0	0/0	2	1	3	4	5	2	2	0	1	17:12
Scott Schuette		0/0	0/0	0/0	0	0	0	0	0	0	0	0	0	DNP
Frank Carter		0/0	0/0	0/0	0	0	0	0	0	0	0	0	0	DNP
Team		0/0	0/0	0/0	O	2	3	5	Ü	Ü	2	O	Ü	Divi
Totals		21/52	2/6	6/12	50	9	16	25	27	6	17	3	9	160
	Total FG	1st H		13/29	44.8%	2nd Hal			34.8%	Game	21/52	40.4%		
	3 PT FG	1st H		2/3	44.8% 66.7%	2nd Hal			0.00%	Game	2/6	33.3%		
	Free Throws	1st H		3/5	60.0%	2nd Hal			42.9%	Game	6/12	50.0%		
•	1100 11110 115													
_			M LI		. =	I	HOLM					M LEXC		
	Free Throw Pts	23			t Points	. ,	12	6	Pts/Pos		0.8			
	Pts off Turnovers	12			d Chance P		10 2	6 5	Pts off		15 11			
	Total Rebounds Off Rebound %	33 33.			am Reboun f Rebound		73.5	66.7	Dead B	ebound %	56.			
	3Pt Efficiency	+20			f. Stops	/0	42	38	Pts/Sho		1.1			
	Technical Fouls	HOLN		-5.6 DC No	•			30	1 13/15110		1.1	0.00		
	recinical Fouls	LEXC		No										
	Officials				Dottoma Al	Ifuad Cmith								

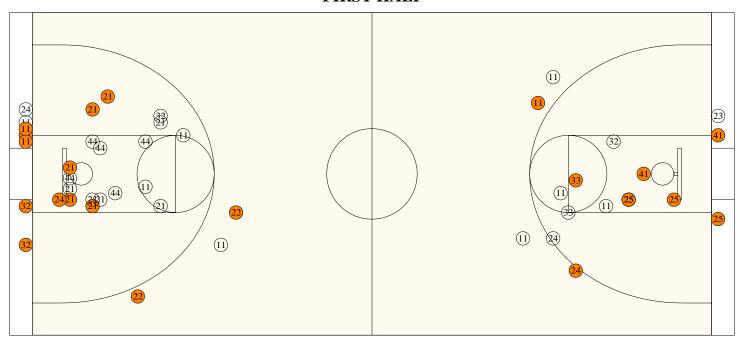
	Qtr 1	Qtr 2	Qtr 3	Qtr 4	OT 1	OT 2	OT 3	OT 4	Total
Holmes Bulldogs	4	21	16	16	0	0	0	0	57
Lexington Catholic Knights	19	12	13	6	0	0	0	0	50

Troy Winders, Scott Bottoms, Alfred Smith

Largest Lead LEXC 21 HOLM 4 (17 pts) **Lead Changes** 5 **Number of Ties** 4 **Comments:** None

DATE: 03/22/2008 TIME: 10:00 am SITE: Rupp Arena-Lexington, KY

FIRST HALF



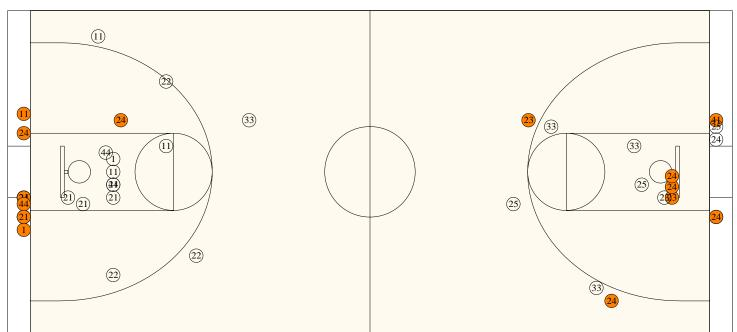
Lexington Catholic

Shooting Pts Pts 2FG 11/26 (42.3%) 22 Pts/Shot 1.00 3FG 2/3 (66.7%) 6 2nd Eff Pts 6 TFG 13/29 (44.8%) Pts off TO's 13 FT 3/5 (60.0%) 3 3Pt Eff +38.5Scoring Distribution: 2FG 71.0% 3FG 19.4% FT 9.7%

Holmes

Pts Shooting Pts 2FG 6/13 (46.2%) 12 Pts/Shot 1.09 3FG 2/4 (50.0%) 2nd Eff Pts 6 2 TFG 8/17 (47.1%) 5 Pts off TO's FT 7/12 (58.3%) 3Pt Eff +19.2Scoring Distribution: 2FG 48.0% 3FG 24.0% FT 28.0%

SECOND HALF



Lexington Catholic

 2FG
 8/20 (40.0%)
 16s
 Pts/Shot
 0.73

 3FG
 0/3 (0.00%)
 0
 2nd Eff Pts
 0

 TFG
 8/23 (34.8%)
 Pts off TO's
 12

 FT
 3/7 (42.9%)
 3
 3Pt Eff
 -26.7

 Scoring Distribution:
 2FG
 84.2%
 3FG
 0.0%
 FT
 15.8%

Holmes

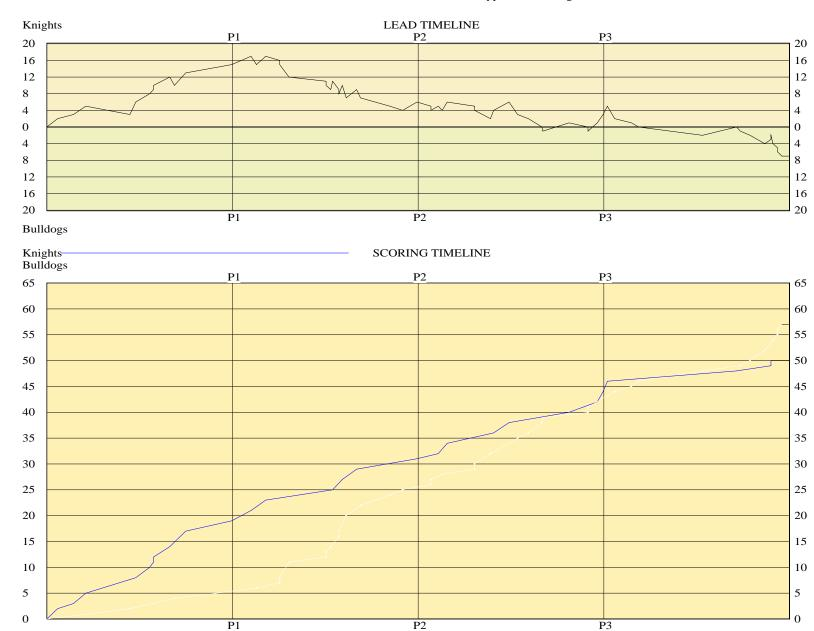
 2FG 5/12 (41.7%)
 10s Pts/Shot
 1.10

 3FG 2/4 (50.0%)
 6 2nd Eff Pts
 8

 TFG 7/16 (43.8%)
 Pts off TO's
 7

 FT 16/26 (61.5%)
 16 3Pt Eff
 +22.2

 Scoring Distribution: 2FG 31.3%
 3FG 18.8%
 FT 50.0%



Largest Lead LEXC 21 HOLM 4 (17 pts) Lead Changes 5 Number of Ties 4

2008 National City/KHSAA Boys' Sweet 16 - Play by Play Report - Scoring Only (pg 1) Lexington Catholic Knights vs. Holmes Bulldogs Date: 03/22/2008 Time: 10:00 am Site: Rupp Arena-Lexington, KY Attendance: N

Name	Action	Action	Score	Cl	lock	Diff	Name	Action	Action
T Stewart	FG Made		2-0	1	7:32	+2 (L1)			
T Stewart	FT Made		3-0	1	6:51	+3	R Johnson	Personal Foul	
T Botkin	Layup Made		5-0	1	6:19	+5			
			5-2	1	4:25	+3	R Johnson	FG Made	
J Smart	3Pt Made	T Stewart Assist	8-2	1	4:10	+6			
T Botkin	Layup Made		10-2	1	3:34	+8			
V Sanford	FT Made		11-2	1	3:24	+9			
V Sanford	FT Made		12-2	1	3:24	+10			
T Stewart	Putback Made		14-2	1	2:42	+12			
			14-4	1	2:30	+10	A Henderson	FG Made	
J Smart	3Pt Made	N Novosel Assist	17-4	1	2:01	+13			
T Botkin	Layup Made		19-4	1	0:02	+15			

Lawasa	t I and Wuinhta 10 D		Period Sur	mma	ry Knights 19	Bulldogs 4	Lood Changes	1 Tion 0				
0	t Lead: Knights 19 B Period: Knights 19]	O \ 1 /				Lead Changes: 1 Ties: 0 Lead Changes: 0 Ties: 0 (this period)						
	4 for 0 oppo p 3 for 2 pts 7/14 for 50.0 9 3/4 for 75.0 9		2nd Fie	rnovers Chances ld Goals e Throws	10 for 11 oppo pts 0 for 0 pts 2/6 for 33,3 % 0/3 for 0.00 %							
T Stewart	Putback Made		21-4	2	7:12 +17							
V C f 1	I M- 4-	NI NI1 A:-4	21-6	2	6:58 +15	T Clark	Layup Made	E Pittman Assist				
V Sanford	Layup Made	N Novosel Assist	23-6 23-7	2 2	6:34 +17 5:58 +16	B Avery	FT Made					
			23-7	$\frac{2}{2}$	5:58 +15	B Avery	FT Made					
			23-11	2	5:34 +12	B Avery	3Pt Made	A Henderson Assist				
T Corvin	Personal Foul		23-12	2	3:58 +11	B Avery	FT Made	71 Trenderson 7 Issist				
			23-13	2	3:58 +10	B Avery	FT Made					
			23-14	2	3:46 +9	E Pittman	FT Made					
V Sanford	Layup Made		25-14	2	3:41 +11							
			25-16	2	3:25 +9	T Clark	FG Made					
			25-17	2	3:25 +8	T Clark	FT Made					
T Stewart	FG Made	T Botkin Assist	27-17	2	3:16 +10							
			27-20	2	3:06 +7	E Pittman	3Pt Made	R Johnson Assist				
T Stewart	FG Made		29-20	2	2:39 +9	A TT 1	7 37 1					
			29-22	2	2:29 +7	A Henderson	Layup Made					
			29-24 29-25	2 2	1:13 +5 0:40 +4	A Henderson R Johnson	Putback Made FT Made					
T Corvin	Putback Made		31-25	2	0:40 +4 0:03 +6	K JOHNSON	ri Made					

End of Period Summary Knights 31 Bulldogs 25

Largest Lead: Knights 21 Buildogs 4 (17 pts)				_	Lead Change						
Lead in Period: Knights 21 Bulldogs 4 (17 pts)				Le	Lead Changes: 0 Ties: 0 (this period						
4 for 5 oppo pts		Tu	rnovers		2 for 2 oppo pts 2 for 2 pts 6/11 for 54.5 %						
4 for 4 pts		2nd	Chances								
6/15 for 40.0 %		Fie	ld Goals								
0/1 for 0.00 %		Free	e Throws		7/9 for 7	77.8 %					
	31-26	3	7:27 +5	R Johnson	FT Made						
	31-27	3	7:27 +4	R Johnson	FT Made						

2008 National City/KHSAA Boys' Sweet 16 - Play by Play Report - Scoring Only (pg 2)

Lexington Catholic Knights vs. Holmes Bulldogs
Date: 03/22/2008 Time: 10:00 am Site: Rupp Arena-Lexington, KY Attendance: N

Name	Action	Action	Score	\mathbf{C}	lock	Diff	Name	Action	Action
T Stewart	FT Made		32-27	3	7:08	+5			
			32-28	3	6:58	+4	J Johnson	FT Made	
T Stewart	Layup Made		34-28	3	6:45	+6			
T Stewart	Personal Foul		34-29	3	5:34	+5	R Johnson	FT Made	
			34-30	3	5:34	+4	R Johnson	FT Made	
			34-32	3	4:53	+2	J Johnson	Putback Made	
V Sanford	Layup Made		36-32	3	4:45	+4			
J Tribble	Layup Made		38-32	3	4:05	+6			
	7 1		38-35	3	3:43	+3	J Johnson	3Pt Made	B Avery Assist
T Stewart	Personal Foul		38-36	3	3:15	+2	A Henderson	FT Made	,
			38-38	3	2:40	(T1)	E Pittman	Putback Made	
			38-39	3	2:38	-1 (L2)	E Pittman	FT Made	
T Corvin	Layup Made		40-39	3	1:30	+1 (L3)			
	7 1		40-40	3	0:41	(T2)	R Johnson	FT Made	
			40-41	3	0:41	-1 (L4)	R Johnson	FT Made	
T Corvin	FG Made	J Tribble Assist	42-41	3	0:17	+1(L5)			
J Smart	Layup Made	V Sanford Assist	44-41	3	0:02	` /			

End of Period Summary Knights 44 Bulldogs 41

	End of P	eriod Sum	mary	′ Knights 44 🗜	Bulldogs 41						
Larges	st Lead: Knights 21 Bulldogs 4 (17 pts)					Lead Changes: 5	Ties: 2				
Lead in	Period: Knights 31 Bulldogs 25 (6 pts)				Lead	Changes: 4 Ties:	: 2 (this period)				
	4 for 5 oppo pts		Tu	rnovers		7 for 6 oppo pts					
	0 for 0 pts		2nd	Chances		4 for 5 pts					
	6/10 for 60.0 %		Fie	ld Goals		3/8 for 37.5 % 9/11 for 81.8 %					
	1/3 for 33.3 %		Fre	e Throws							
N Novosel	Layup Made	46-41	4	7:51 +5							
	• •	46-44	4	7:32 +2	E Pittman	3Pt Made					
		46-45	4	6:49 +1	A Henderson	FT Made					
		46-46	4	6:30 (T3)	A Henderson	FT Made					
		46-48	4	3:45 -2 (L6)	T Clark	Layup Made	R Johnson Assist				
T Stewart	Layup Made	48-48	4	2:17 (T4)							
		48-49	4	2:07 -1	E Pittman	FT Made					
		48-50	4	1:42 -2	R Johnson	FT Made					
		48-52	4	1:04 -4	E Pittman	Putback Made					
T Botkin	FT Made	49-52	4	0:48 -3							
T Botkin	FT Made	50-52	4	0:48 -2							
		50-54	4	0:43 -4	E Pittman	Layup Made	J Riley Assist				
T Botkin	Personal Foul	50-55	4	0:31 -5	B Avery	FT Made					
		50-56	4	0:31 -6	B Avery	FT Made					
		50-57	4	0:20 -7	A Henderson	FT Made					

End of Period Summary Knights 50 Bulldogs 57

Largest Lead: Knights 21 Bulldogs 4 (17 pts)

Lead in Period: Knights 50 Bulldogs 57 (7 pts)

5 for 2 oppo pts

2 for 0 pts

2/13 for 15.4 %

2/4 for 50.0 %

Lead Changes: 6 Ties: 4

Lead Changes: 1 Ties: 2 (this period)

3 for 6 oppo pts

2 for 3 pts

4/8 for 50.0 %

Free Throws

7/15 for 46.7 %

03/22/2008 10:00 am

Rupp Arena Lexington, K

Iolme	folmes Bulldogs vs Lexington Catholic Knights				Fi	Final Box Score						Lexington, KY						
No.	Holmes Bulldogs	Tota	al FG	3-р	oint	Free	throw	R	eboun	ds	F	TP		A	то	BLK	STL	MIN
140.	Tionnes Bundogs	FG	FGA	FG	FGA	FT	FTA	Off	Def	Tot	•	11		A	10	BLK	SIL	IVIIIN
10	Todd Humphrey	0	0	0	0	0	0	0	0	0	1	0		0	0	0	0	3:34
11	Braeon Avery	1	5	1	3	6	6	0	0	0	3	9		1	3	0	2	25:59
20	Tony Hall	0	0	0	0	0	0	0	0	0	0	0		0	0	0	0	DNP
21	Jamel Riley	0	0	0	0	0	0	0	1	1	0	0		1	3	0	1	5:11
22	Willie Slusher	0	0	0	0	0	0	0	0	0	0	0		0	0	0	0	DNP
25	Arrez Henderson	3	7	0	1	4	11	2	9	11	0	10		1	2	0	1	32:00
33	Ricardo Johnson	1	5	0	1	8	10	0	5	5	2	10		2	5	1	0	27:23
24	Elijah Pittman	5	7	2	2	3	6	2	3	5	3	15		1	2	0	2	22:09
41	Terrence Clark	3	3	0	0	1	3	0	4	4	1	7		0	2	0	1	17:15
23	Jeremiah Johnson	2	5	1	1	1	2	2	2	4	1	6		0	4	0	1	15:13
32	Josh Nelson	0	1	0	0	0	0	1	0	1	4	0		0	1	0	0	11:03
3	Jaydale Herndon	0	0	0	0	0	0	0	0	0	0	0		0	0	0	0	0:13
31	Dominique Johnson	0	0	0	0	0	0	0	0	0	0	0		0	0	0	0	DNP
42	Tracy Pope	0	0	0	0	0	0	0	0	0	0	0		0	0	0	0	DNP
44	James Rice	0	0	0	0	0	0	0	0	0	0	0		0	0	0	0	DNP
	Team (Included in Totals)		•	•	•			1	1	2					0			
	Totals	15	33	4	8	23	38	8	25	33	15	57		6	22	1	8	160
	Total FG' 3Pt FG% FT%:	: 1st h		4 (50.	0%)	2nd h	alf 7 - alf 2 - a alf 16 -	4 (50.0)%)	Game	4 - 8	33 (45.5 (50.0% 38 (60.5) :	Deadba rebound				
		- m				_		_			1	1		1	l		1	1

No.	I C-4b-1'- Vb4-	Tota	l FG	3-р	oint	Free	throw	R	eboun	ds	F	TP	A	то	BLK	STL	MIN
No.	Lexington Catholic Knights	FG	FGA	FG	FGA	FT	FTA	Off	Def	Tot	r	IP	A	10	BLK	SIL	MIIN
1	John Tribble	1	2	0	0	0	0	0	1	1	5	2	1	2	0	1	20:59
4	Will Hicks	0	0	0	0	0	0	0	0	0	2	0	0	0	0	0	1:43
10	Zack Peffer	0	0	0	0	0	0	0	0	0	0	0	0	0	0	1	3:16
11	Vee Sanford	3	10	0	2	2	2	0	1	1	0	8	1	2	0	2	29:10
15	Taylor Martin	0	0	0	0	0	0	0	0	0	0	0	0	0	0	0	DNP
21	Taylor Stewart	7	16	0	0	2	7	5	6	11	4	16	1	4	2	1	26:04
22	Jordan Smart	3	6	2	3	0	0	0	0	0	3	8	0	2	0	1	25:40
32	Taylor Botkin	3	4	0	0	2	3	0	1	1	3	8	1	3	1	1	21:45
44	Nathan Novosel	1	8	0	0	0	0	1	3	4	5	2	2	2	0	1	17:12
24	Tyler Corvin	3	5	0	0	0	0	1	0	1	5	6	0	0	0	1	13:45
33	Jamie Mason	0	1	0	1	0	0	0	1	1	0	0	0	0	0	0	0:13
34	Skyler Shasky	0	0	0	0	0	0	0	0	0	0	0	0	0	0	0	0:13
35	Tanner Peurach	0	0	0	0	0	0	0	0	0	0	0	0	0	0	0	DNP
31	Scott Schuette	0	0	0	0	0	0	0	0	0	0	0	0	0	0	0	DNP
20	Frank Carter	0	0	0	0	0	0	0	0	0	0	0	0	0	0	0	DNP
	Team (Included in Totals)				2	3	5				2						
	Totals	21	52	2	6	6	12	9	16	25	27	50	6	17	3	9	160

Total FG%: 1st half 13 - 29 (44.8%) 2nd half 8 - 23 (34.8%) Game 21 - 52 (40.4%) Deadball 3Pt FG%: 1st half 2 - 3 (66.7%) 2nd half 0 - 3 (0.00%) Game 2 - 6 (33.3%) rebounds FT%: 1st half 3 - 5 (60.0%) 2nd half 3 - 7 (42.9%) Game 6 - 12 (50.0%) 1

Technical Fouls: None
Attendance: N

Officials: Troy Winders, Scott Bottoms, Alfred Smith

]	Knights	Bulldog	s]	Knights Bulldogs							
Points off Turnovers	25	12	Second Effort Points	6	10	Bench Points	8	15			
Points in the Paint	32	18	3 Point Points	6	12	Free Throw Points	6	23			
3pt Efficiency	+5.8	+20.7	Points/Shot	0.86	1.10	Defensive Stops	38	42			
Largest Lead	21	4	(17 pts) Lead Changes	5		Number of Ties	4				